# Report

## **New Carbon Tax**

Survey of Quebecers





**DATE** 16/11/2018

PROJECT NUMBER 13026-036





## **CONTEXT, OBJECTIVES AND METHODOLOGY**

**Leger** was commissioned by the Montreal Economic Institute (MEI) to conduct a study among Quebec residents in order to evaluate their opinion about the new carbon tax and its impacts.

To do so, a **Web survey** was conducted from **November 9**<sup>th</sup> **to November 12**<sup>th</sup>, **2018** among **1,005 English and French-speaking Quebecers**, 18 years of age or older.

Using data from Statistics Canada, results were weighted according to gender, age, region, mother tongue, education and presence of minor children in the household in order to ensure a representative sample of the entire population under review.

For comparison purposes, a probability sample of 1,005 respondents would have a margin of error of  $\pm$  3.1%, 19 times out of 20.

#### Notes pour la lecture du rapport :

- The numbers presented in this report have been rounded out and their sum (based on the actual numbers before rounding) might not correspond to the manual addition of rounded numbers.
- In this report, data in bold **red** characters indicate a significantly lower proportion than that of other respondents. Conversely, data in bold **green** characters indicate a significantly higher proportion that that of other respondents.
- Results presenting statistically significant differences are indicated beside the presentation of overall results in boxes.



## HIGHLIGHTS





#### Media Noise (p.7)

About half of Quebecers (48%) have heard about the Canadian government's plan to introduce a new carbon tax by 2022.



#### Opinion on the New Carbon Tax (p.8)

When asked about the principle of the new carbon tax, 62% of Quebecers are in favour and 25% are against.

However, if this tax allows the GHG reduction targets to be fully reached, the share of respondents in favour increases to 76% and the share of respondents against drops to 14%.

On other hand, if it only allows the GHG reduction targets to be partially reached, only 37% are in favour and 50% are against.



#### Gas Prices (p.12)

Seven in ten respondents (69%) believe that the new tax will increase the price of gas.

However, only 40% of Quebecers would be willing to pay extra for their litre of gas, for this tax.

Of these respondents, 60% are only willing to pay 5 cents more per litre, 22% are willing to pay up to 10 cents and 18% up to 20 cents or more per litre.

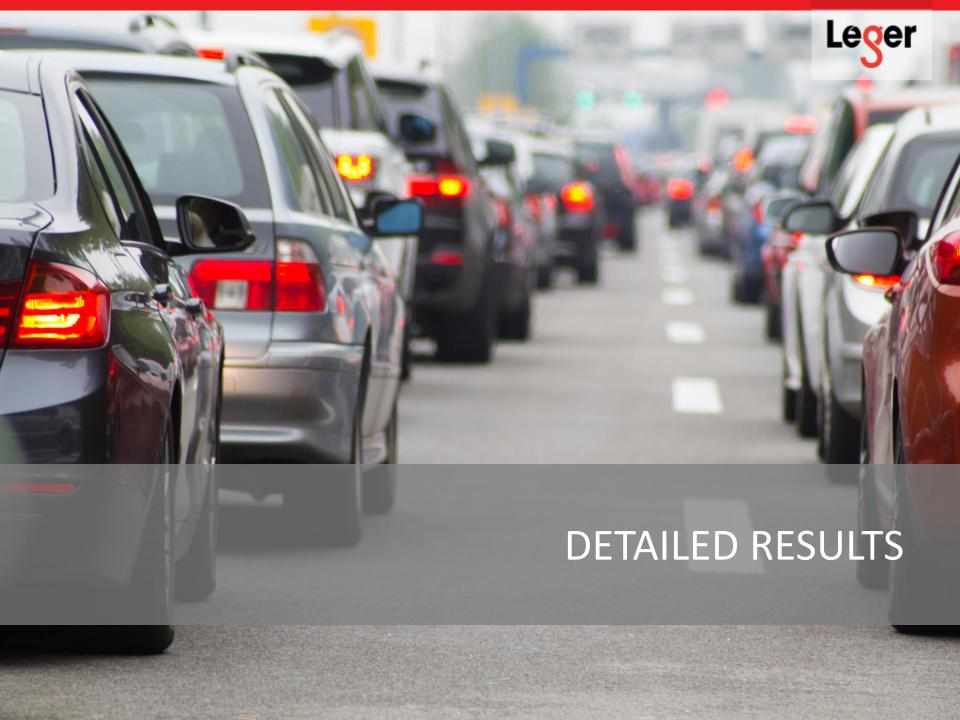


#### Electric Car (p.15)

Two in ten Quebecers (21%) say they are not interested in buying an electric vehicle. Nevertheless, nearly half of Quebecers (46%) say they are willing to pay more to buy an electric car.

Of these respondents, 28% would pay between \$1 and \$999 more, 50% between \$1,000 and \$4,999 more and 17% between \$5,000 and \$9,999 more.

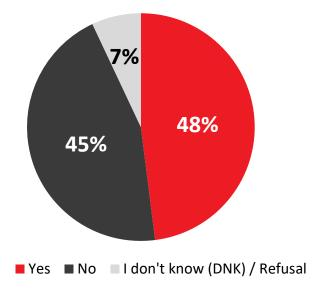
Also, owning a gas-powered vehicle has little or no impact on Quebecers' propensity to pay more for a litre of gasoline or an electric car.





## MEDIA NOISE AROUND THE NEW CARBON TAX

Q2. In recent weeks, have you read, seen, or heard any news reports about the Canadian government's plan to introduce a new carbon tax by 2022?

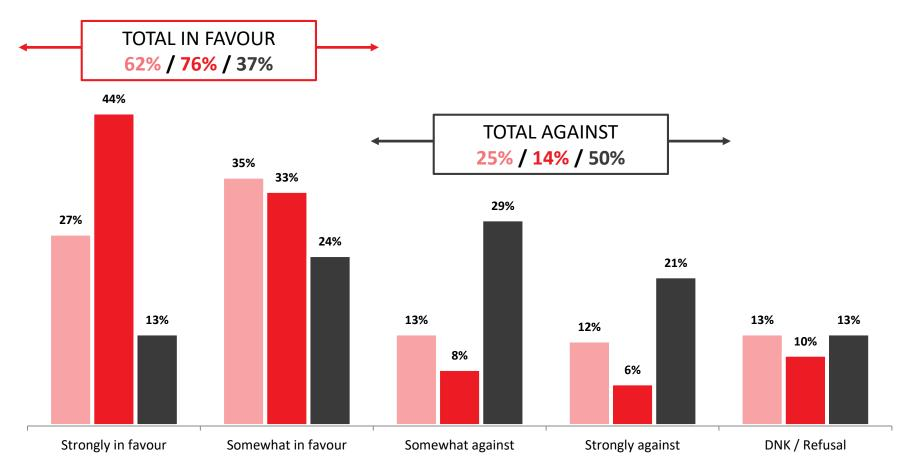


	-	Ger	nder	Age			Region			Lang	uage	Voting intention*				
	Total	Male	Female	18-34	35-54	55+	Mtl CMA	Qc CMA	Rest of Qc	Franco	Non franco	CAQ	QLP	QS	PQ	
n=	1,005	497	508	203	388	414	402	300	303	783	217	299	178	152	116	
Yes	48%	58%	38%	35%	41%	61%	50%	53%	44%	49%	46%	48%	62%	47%	57%	
No	45%	38%	52%	60%	51%	31%	43%	40%	49%	45%	46%	47%	31%	48%	39%	
I don't know / Refusal	7%	5%	9%	5%	8%	8%	8%	7%	7%	6%	8%	5%	8%	5%	5%	



## **OPINION ABOUT THE NEW CARBON TAX**

- Q3. Are you in favour or against this carbon tax aimed at reducing greenhouse gases (GHGs)?
- Q4. If this carbon tax did allow Canada to fully reach its greenhouse gas (GHG) reduction targets, would you be...
- Q5. If this carbon tax did not allow Canada to fully reach its greenhouse gas (GHG) reduction targets, would you be...



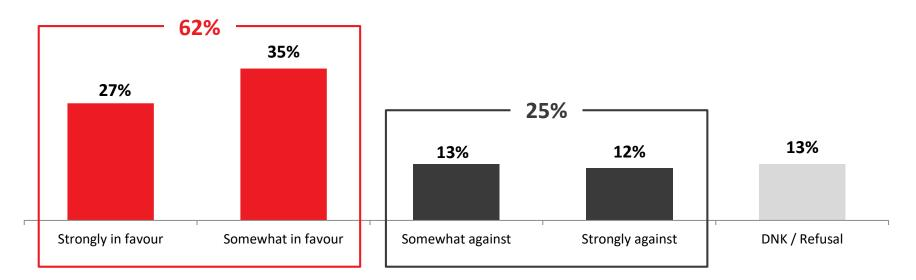
Q3. Opinion about the principle of the tax
Q4. Opinion if objectives are fully reached

Q5. Opinion if objectives are partially reached



## OPINION ABOUT THE PRINCIPLE OF THE NEW CARBON TAX

Q3. Are you in favour or against this carbon tax aimed at reducing greenhouse gases (GHGs)?

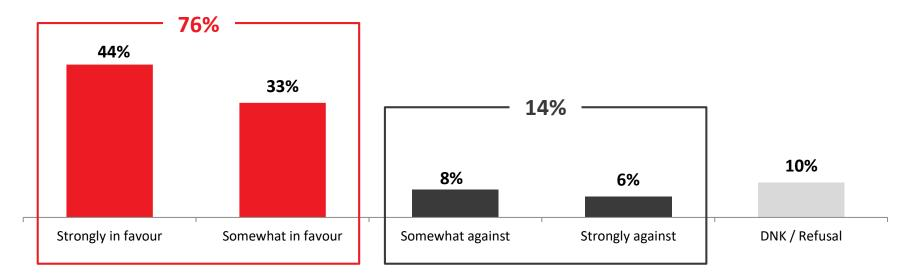


		Ge	nder		Age		Region			Language		Voting intention*			
	Total	Male	Female	18-34	35-54	55+	Mtl CMA	Qc CMA	Rest of Qc	Franco	Non franco	CAQ	QLP	QS	PQ
n=	1,005	497	508	203	388	414	402	300	303	783	217	299	178	152	116
TOTAL IN FAVOUR	62%	62%	62%	67%	<b>52</b> %	66%	65%	53%	60%	63%	61%	54%	71%	74%	76%
Strongly in favour	27%	27%	26%	31%	20%	29%	30%	24%	23%	28%	23%	20%	29%	47%	33%
Somewhat in favour	35%	35%	35%	35%	33%	37%	35%	<b>29%</b>	37%	35%	38%	34%	42%	28%	43%
TOTAL AGAINST	25%	30%	21%	18%	32%	24%	21%	36%	28%	27%	20%	39%	19%	14%	15%
Somewhat against	13%	13%	12%	10%	16%	12%	10%	19%	15%	15%	<b>7</b> %	20%	10%	6%	10%
Strongly against	12%	16%	9%	8%	16%	12%	12%	18%	12%	12%	14%	20%	9%	<b>7</b> %	5%
Don't know / Refusal	13%	8%	<b>17</b> %	15%	15%	10%	14%	10%	12%	11%	19%	<b>7</b> %	10%	12%	9%



## OPINION ABOUT THE NEW CARBON TAX IF IT DID ALLOW TO **FULLY REACH TARGETS**

Q4. If this carbon tax did allow Canada to fully reach its greenhouse gas (GHG) reduction targets, would you be...

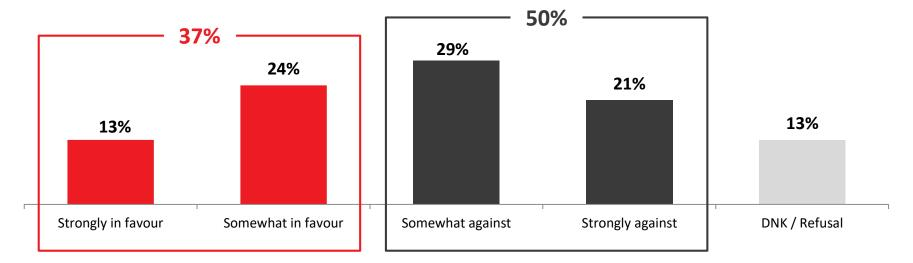


		Ge	nder		Age		Region			Language		Voting intention*			
	Total	Male	Female	18-34	35-54	55+	Mtl CMA	Qc CMA	Rest of Qc	Franco	Non franco	CAQ	QLP	QS	PQ
n=	1,005	497	508	203	388	414	402	300	303	783	217	299	178	152	116
TOTAL IN FAVOUR	76%	75%	78%	79%	<b>72</b> %	79%	77%	67%	78%	79%	71%	74%	81%	90%	92%
Strongly in favour	44%	42%	45%	51%	33%	48%	49%	<b>36%</b>	<b>39%</b>	45%	42%	34%	47%	71%	56%
Somewhat in favour	33%	32%	33%	28%	38%	31%	28%	31%	39%	34%	29%	40%	34%	19%	36%
TOTAL AGAINST	14%	19%	9%	12%	16%	13%	13%	22%	13%	13%	16%	19%	11%	8%	6%
Somewhat against	8%	11%	5%	8%	10%	7%	8%	12%	7%	7%	9%	11%	5%	4%	5%
Strongly against	6%	8%	4%	4%	7%	7%	6%	10%	6%	5%	7%	8%	6%	3%	1%
Don't know / Refusal	10%	6%	13%	9%	12%	8%	10%	11%	9%	8%	14%	7%	8%	2%	2%



# OPINION ABOUT THE NEW CARBON TAX IF IT DID NOT **ALLOW TO FULLY REACH TARGETS**

Q5. If this carbon tax did not allow Canada to fully reach its greenhouse gas (GHG) reduction targets, would you be...

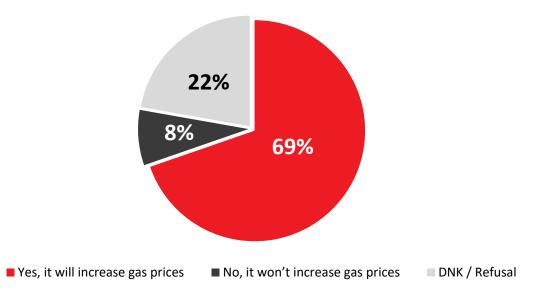


		Ge	nder		Age		Region			Lang	uage	Voting intention*				
	Total	Male	Female	18-34	35-54	55+	Mtl CMA	Qc CMA	Rest of Qc	Franco	Non franco	CAQ	QLP	Qs	PQ	
	n= 1,005	497	508	203	388	414	402	300	303	783	217	299	178	152	116	
TOTAL IN FAVOUR	37%	40%	33%	42%	29%	40%	39%	32%	35%	37%	37%	27%	42%	47%	53%	
Strongly in favour	13%	13%	12%	13%	11%	14%	13%	11%	14%	14%	8%	9%	10%	23%	19%	
Somewhat in favour	24%	27%	21%	29%	17%	26%	26%	20%	22%	23%	29%	18%	32%	23%	33%	
TOTAL AGAINST	50%	49%	52%	47%	56%	47%	46%	59%	53%	51%	48%	62%	46%	47%	40%	
Somewhat against	29%	30%	29%	29%	35%	24%	30%	29%	28%	29%	29%	32%	28%	31%	25%	
Strongly against	21%	19%	23%	18%	21%	23%	16%	30%	25%	22%	18%	30%	19%	15%	16%	
Don't know / Refusal	13%	11%	15%	11%	15%	13%	15%	9%	12%	12%	15%	11%	11%	6%	7%	



## IMPACT OF THE CARBON TAX ON GAS PRICES

Q6. In your opinion, will this new carbon tax increase or not gas prices?

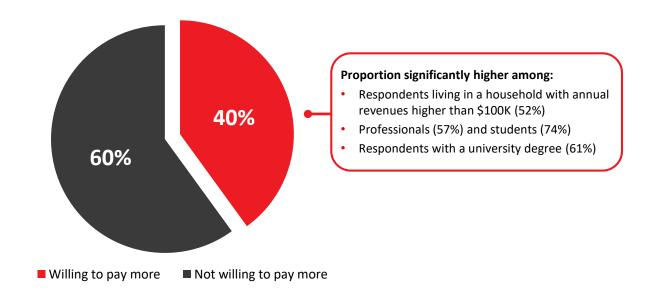


	-	Ger	nder		Age		Region			Language		Voting intention*				
	Total	Male	Female	18-34	35-54	55+	Mtl CMA	Qc CMA	Rest of Qc	Franco	Non franco	CAQ	QLP	QS	PQ	
n=	1,005	497	508	203	388	414	402	300	303	783	217	299	178	152	116	
Yes, it will increase gas prices	69%	71%	67%	65%	75%	67%	67%	72%	71%	71%	67%	77%	69%	68%	74%	
No, it won't increase gas prices	8%	10%	6%	13%	7%	7%	11%	8%	5%	9%	7%	8%	12%	9%	9%	
Don't know / Refusal	22%	18%	26%	22%	17%	27%	22%	20%	24%	21%	26%	15%	20%	23%	17%	



# WILLINGNESS OF QUEBECERS TO PAY EXTRA FOR THEIR LITRE OF GAS, FOR A CARBON TAX

Q7. How much would you be willing to pay extra for your litre of gas, for a carbon tax?

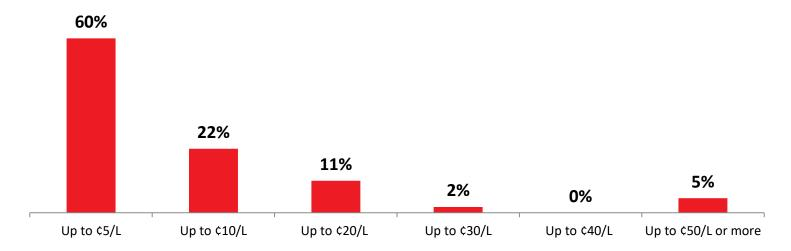


		Ge	nder		Age		Region			Lang	uage	Voting intention*				
	Total	Male	Female	18-34	35-54	55+	Mtl CMA	Qc CMA	Rest of Qc	Franco	Non franco	CAQ	QLP	QS	PQ	
n	= 1,005	497	508	203	388	414	402	300	303	783	217	299	178	152	116	
Willing to pay more	40%	41%	40%	52%	32%	40%	47%	34%	34%	39%	45%	27%	53%	54%	56%	
Not willing to pay more	60%	59%	60%	48%	68%	60%	53%	66%	66%	61%	55%	73%	47%	46%	44%	



# AMOUNT QUEBECERS ARE READY TO PAY EXTRA FOR THEIR LITRE OF GAS, FOR A CARBON TAX

Q7. How much would you be willing to pay extra for your litre of gas, for a carbon tax?

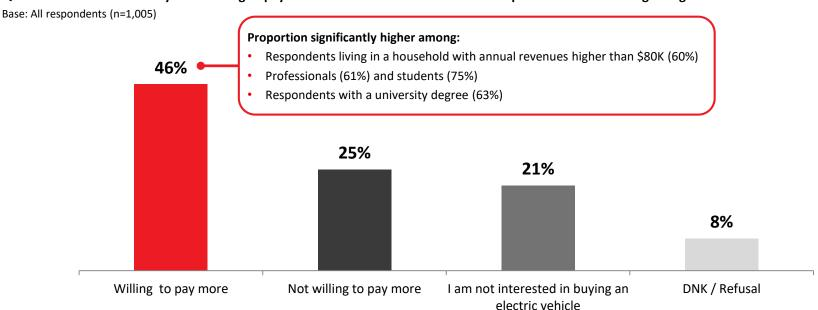


		Gei	nder		Age		Region			Language		Voting intention*			
	Total	Male	Female	18-34	35-54	55+	Mtl CMA	Qc CMA	Rest of Qc	Franco	Non franco	CAQ	QLP	QS	PQ
n=	407	201	206	110	131	166	196	104	107	309	94	85	86	89	68
Up to 5 cents per litre	60%	53%	67%	41%	60%	<b>75</b> %	56%	46%	70%	63%	55%	77%	58%	49%	66%
Up to 10 cents per litre	22%	24%	20%	33%	19%	<b>15</b> %	26%	30%	<b>12</b> %	21%	26%	<b>12</b> %	28%	22%	22%
Up to 20 cents or more per litre	18%	23%	13%	26%	21%	10%	17%	24%	18%	16%	19%	11%	14%	29%	12%
Up to 20 cents per litre	11%	11%	11%	17%	11%	5%	10%	10%	13%	10%	11%	4%	10%	16%	6%
Up to 30 cents per litre	2%	2%	2%	4%	1%	1%	2%	6%	1%	1%	3%	3%	3%	3%	1%
Up to 40 cents per litre	0%	1%	0%	1%	0%	0%	1%	1%	0%	0%	0%	0%	0%	0%	2%
Up to 50 cents or more per litre	5%	10%	1%	4%	9%	4%	6%	7%	4%	5%	4%	5%	1%	11%	4%



## WILLINGNESS OF QUEBECERS TO PAY EXTRA FOR AN **ELECTRIC VEHICLE**

Q8. How much more would you be willing to pay for an electric vehicle instead of a comparable vehicle with a gas engine?



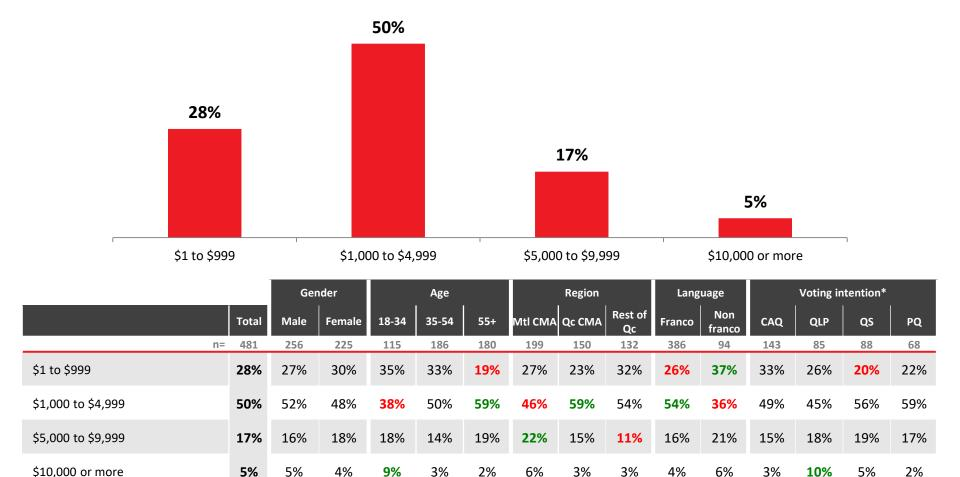
		Ge	nder		Age		Region			Lang	uage	Voting intention*				
	Total	Male	Female	18-34	35-54	55+	Mtl CMA	Qc CMA	Rest of Qc	Franco	Non franco	CAQ	QLP	QS	PQ	
n=	1,005	497	508	203	388	414	402	300	303	783	217	299	178	152	116	
Willing to pay more	46%	49%	43%	54%	44%	41%	48%	49%	42%	47%	44%	43%	50%	54%	55%	
Not willing to pay more	25%	25%	26%	22%	29%	25%	25%	22%	26%	26%	23%	26%	27%	19%	23%	
I am not interested in buying an electric vehicle	21%	20%	21%	15%	18%	26%	16%	22%	27%	20%	24%	27%	18%	18%	13%	
I don't know / Refusal	8%	6%	10%	10%	8%	7%	11%	6%	6%	7%	9%	3%	5%	9%	9%	



## AMOUNT QUEBECERS ARE READY TO PAY EXTRA FOR AN **ELECTRIC VEHICLE**

Q8. How much more would you be willing to pay for an electric vehicle instead of a comparable vehicle with a gas engine?

Base: Respondents willing to pay extra for an electric vehicle (n=481)




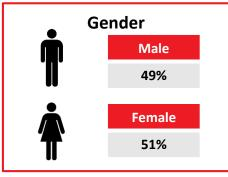
<sup>\*</sup>Respondents who answered "Another party", "I would not vote", "I would cancel my vote", "I don't know" and "Refusal" to the voting intention question are not shown. 16

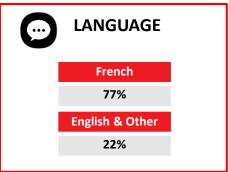


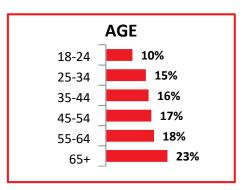


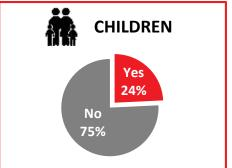
## **RESPONDENT PROFILE**

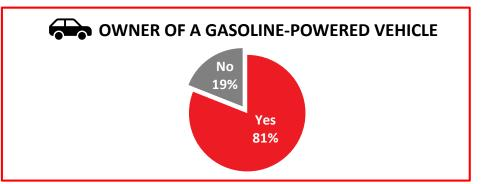






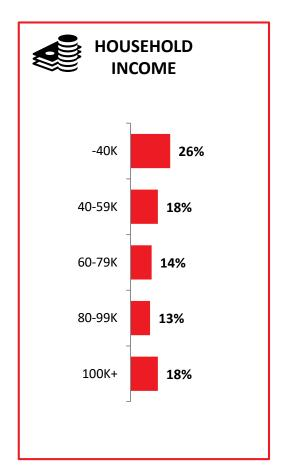


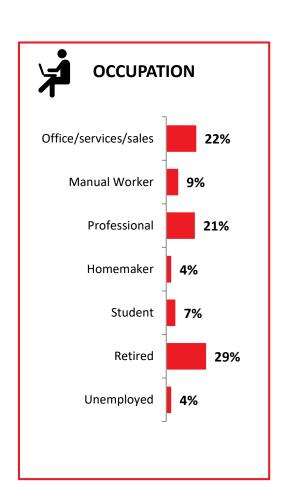


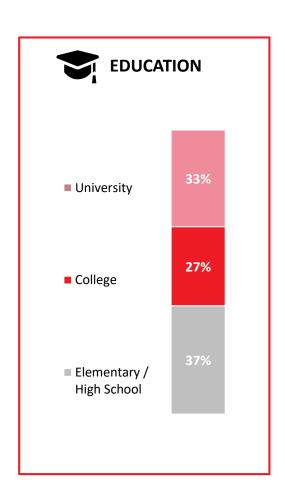




## **RESPONDENT PROFILE**







Base: All respondents (n=1,005)

Note: For each profile category, the complement to 100% represents the mentions "Don't know" and "Refusal".





## **TEAM**

## For more information about this study, please contact:

#### Éric Normandeau

Strategic Consultant



enormandeau@leger360.com



514-982-2464 poste 3106

#### **Project Team**

Éric Normandeau, Strategic Consultant

Roxanne Bazinet, Research Analyst

Sylvain Gauthier, Vice-President Communications and Public Affairs



## **OUR SERVICES**

• Leger

Marketing research and polling

Leger Metrics

Real-time VOC satisfaction measurement

Leger Analytics

Data modeling and analysis

• Legerweb

Panel management

Leger Communities

Online community management

Leger Digital

Digital strategy and user experience

International Research

Worldwide Independent Network (WIN)

**400** EMPLOYEES







6 OFFICES

MONTREAL | QUEBEC | TORONTO | EDMONTON | CALGARY | PHILADELPHIA



## **OUR CREDENTIALS**



Leger is a member of <u>ESOMAR</u> (European Society for Opinion and Market Research), the global association of opinion polls and marketing research professionals. As such, Leger is committed to applying the <u>international ICC/ESOMAR</u> code of Market, Opinion and Social Research and Data Analytics.



Leger is also a member of the <u>Insights Association</u>, the American Association of Marketing Research Analytics.

# Leger

# We know Canadians











@leger360